

### **HEATH TILE**

SPECIFICATIONS AND PRICING 01/18

Our love of beautiful materials finds its purest expression in Heath Tile. Perfectly imperfect tiles reflect an intention, a pride in craft, the truth of quality, and the beauty in simplicity. They are made by real people, glazed using traditional techniques, fired, and finished in San Francisco tile factory.



Since Edith Heath became the first non-architect to win the prestigious AIA Industrial Arts Medal for the exterior tile on Pasadena's Norton Simon Museum, Heath Tile has been known for its high quality and handcrafted aesthetic. The variation of the hand glazed tile contrasts with the modern lines of the many complementary shapes. Heath Tile glazes remain unmatched in their range, texture and depth of color — the legacy of Edith Heath's life work that continues to endure today.

We start with our original brown and white clay bodies and press, glaze, trim, and fire each tile to create a versatile, beautiful and durable product (and installation) that reflects the care that went into its making.

Heath Tile is not your average tile. Take advantage of its unique, handcrafted characteristics for your project. The iconic, mid-century aesthetic gives way to truly unique, varied, and individual installations ranging from home environments to large-scale public spaces.

#### WE HAVE TWO WAYS TO THINK ABOUT OUR TILE

MADE-TO-ORDER

Our Made-to-Order collections are Classic Field, Dimensional, Stan Bitters Tile Collection, Tapestry, Dwell Patterns, Mural, and Dual Glaze.

IN-STOCK

Generally available for same day purchase and pick up in our showrooms. There's absolutely no difference in the quality of tile. We're able to offer more competitive prices by producing more of these focused offerings. Our In-Stock Palette is a versatile collection of eight finishes in one size.

#### **OUR TILE COLLECTIONS**

We offer a variety of shapes, sizes, and patterns in the following collections:

Classic Field MADE-TO-ORDER

18 SIZES, 100+ GLAZES

Our Classic Field tile is celebrated for its versatility. This expansive collection of shapes and sizes allows for a broad range of installation possibilities.

Dimensional MADE-TO-ORDER

6 SHAPES, 100+ GLAZES

The sculptural, three-dimensional surfaces have a distinct form that bridges the gap between art and functional tile.

#### Stan Bitters Tile Collection MADE-TO-ORDER

3 SHAPES, 10+ FINISHES

Our most sculptural tile yet, made in collaboration with California based ceramic artist Stan Bitters. A beautifully rugged surface shows off a deep love and engagement with ceramics, and allows for more artful use beyond simply covering a wall.

#### Tapestry MADE-TO-ORDER

4 SMALL SIZES, 8 FACE MOUNTED PATTERNS
Designed to highlight the patterns and possibilities of our Classic Field tile, our Tapestry collection showcases what makes Heath tile so versatile and unique.

#### Dwell Patterns MADE-TO-ORDER

3 MODULAR SHAPES, ENDLESS PATTERNS
Two-dimensional shapes are matched with the long-standing qualities of Heath tile to provide unique patterns with handcrafted beauty and individual variation.

#### Mural MADE-TO-ORDER

1 FACE MOUNTED PATTERN, 8 UNIQUE GLAZE PALETTES The first of our Mural patterns is Twill, which uses six glazes on Dwell Patterns Little Diamond tiles within a single install, creating a kinetic, dimensional effect.

#### Dual Glaze MADE-TO-ORDER

5 SIZES, 8 MATTE/GLOSSY GLAZE COMBOS

Taking variation and contrast to a new level, glazes are overlaid on a single tile, creating the illusion of varying tile sizes within an installation.

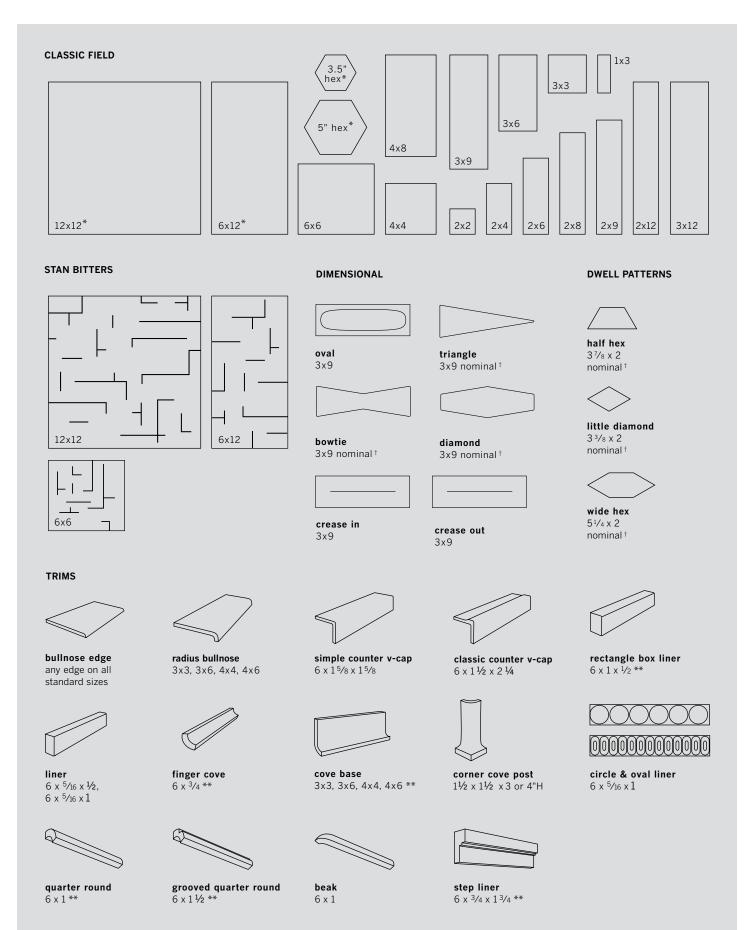
#### In-Stock Palette IN-STOCK

1 SIZE, 8 GLAZES

An in-stock offering of one size in a special palette of matte and glossy finishes, including two unglazed options. The depth and character of the collection is refined and contemporary, and endlessly versatile.

#### WANT SOME INSPIRATION?

Check out heathceramics.com or come into our showrooms where our tile specialists can share inspiration from near and far. For additional spec and ordering information, please see our website.



<sup>\*</sup>Premium sizes

NOTE: Drawings not to scale. Measurements denoted L x W x H.

<sup>\*\*</sup> Additional lengths available

 $<sup>^\</sup>dagger$ Nominal tile dimensions are derived from the L x W of the rectangular module the shape fits within.

#### TILE QUALITIES

The tile we make is perfectly imperfect. We celebrate the variation inherent in our product. Because each piece is unique, it's important that we share a few tips to keep in mind as you develop your project to help ensure your Heath Tile installation is successful and meets expectations.

**APPLICATIONS** – Heath Tile is very durable and thus suitable for most interior and exterior applications, including warm and cold climates (freeze/thaw), residential and commercial floors, walls, counters, showers, baths, swimming pools, spas and fountains.

**GLAZE VARIATION** – Variation must be allowed for in all cases due to the nature of Heath's hand–glazing processes. See our Glaze Qualities Guide to the right for a complete description of glaze characteristics.

**SIZE AND LENGTH VARIATION** – Our tile shrinks about 12% in the production process. The "about" means it's not an exact science and variation in size and length (however slight) can occur. You can expect +/- 1/16" variation, especially on longer tiles. Our white clay shrinks more than our brown clay.

**LENGTHWISE BOWING** – If you force an elastic material, like clay, into a mold, it will attempt to regain its original shape as it moves through the production process. For this reason, you can expect your tile to have what we deem to be an acceptable amount of lengthwise bowing, especially in our longer shapes. This can be compensated for with a wider grout line and thoughtful placement during installation.

**SURFACE UNDULATION** – Surface undulation can occur for the same reason that bowing occurs — an elastic material is forced into a flat mold. Undulation can occur anywhere on the surface, and could include a slightly raised corner or edge.

**MODULARITY** – Not all of our tile sizes are modular with themselves or with other sizes. If your design uses more than one clay body or size be sure they will work together with a recommended grout spacing.

**CLEAR FACE MOUNTING** – Nothing beats a hand installation of a handmade tile, since each piece is unique and benefits from careful placement of individual tiles. For easier installation, some of our smaller tiles can be prearranged onto large adhesive sheets. However, adjustments still need to be made during installation.

Tile Dimensions + Performance								
type	+/-	tile size						
size/length	1/16"	6", 8", 9", 12"						
thickness (5/16")	1/16"	all						

8", 9", 12"

**BOND STRENGTH** – ASTM C 482; 124 psi average (50 psi required)

up to 1/8"

**BREAKING STRENGTH** – ASTM C 648; 422 lb average (250 lb or greater required)

**WATER ABSORPTION** – ASTM C 373; .082% average (impervious = .5% or less, vitreous = .5%–3%)

WEIGHT - approximately 3 1/2 lb per sq.ft.

lengthwise bow

#### **GLAZE QUALITIES GUIDE**

Use this guide in combination with the Glaze Qualities tables on the following pages.

**VARIATION** – Variation in the glaze color/texture is rated 1–5. Glazes rated 1 exhibit very little variation; higher ratings show very high tonal, textural and hue shifts. For glazes with a variation of 4 or 5, it is recommended to request several samples to accurately depict the effect the variation will have on the installation.

**ACID RESISTANCE** – Tile glazes without a (+) are not acid resistant and may change over time with repeated/prolonged exposure to products with acidic ingredients.

**POOLS** – Tiles NOT recommended for use in pools (without a +) are also generally not acid resistant, and usually contain copper, which can discolor.

**RESIDENTIAL FLOORS** – Glossy finish glazes are not recommended for flooring as they are slippery when wet and will show scratches more readily.

**COMMERCIAL FLOORS** – Commercial floors generally require a high slip-resistance rating based on industry standards. While matte glazes would be more suitable for commercial use, individual testing must be performed on a case by case basis. Please call for more information.

**CRAZING** – Crazing is the development, over time, of small surface cracks that do not affect the structural integrity of the tile. No guarantee is made against crazing.

**SEALING** – Textured matte, crackle glazes, and unglazed tile will benefit from a pregrout seal to aid in grout haze removal and prevent staining from saturated grout colors. Once installed, these glazes should be sealed again after grouting to protect the grout and glaze, and potentially re-sealed annually if in a wet location or food prep area. This is particularly important for crackle glazes as the crackle will continue to develop.

#### **INSTALLATION + GROUTING CONSIDERATIONS**

Zip, zero, zilch tile installations look good before grouting. Here are our top tips for ensuring a successful installation. Visit heathceramics.com for additional installation advice and ideas.

**PLANNING** – Meticulously plan your layout. The time you take for prep and placement will greatly impact the finished result. Pre-sort tile by size and color variation. Blend or strategically place. To achieve a leveled surface, use a deeper comb of mortar or thinset to allow for variations in tile thickness and architecture.

**GROUT** – Grout is the glue that pulls the entire installation together. Give special consideration to choosing the right color and be sure to use a sanded grout formulated for  $^{1}/8$  –  $^{1}/4$ " spacing (and no larger). Some sanded grout may contain large/sharp aggregate that can scratch tile. If you're grouting glossy tiles, we recommend testing the grout prior to grouting your installation. Every bag can be unique so if your installation requires multiple bags, test each bag. Be sure to follow the manufacturer's instructions for mixing and applying grout. Stan Bitters Tile should be installed without grout. Ask a tile specialist for the Stan Bitters Tile Spec Booklet for installation details and advice.

**GROUT SPACING** – Heath tile sizes are nominal dimensions based on our suggested grout spacings. Tighter grout spacing will require more tiles than the listed square footage. Please refer to the guide below for our minimum recommended grout widths. In some cases, an even wider grout line may be necessary to achieve the best overall look depending on specific tile characteristics and installation. Thoughtful grout spacing can compensate for tile variation. Don't rely on one size spacer; shimming will help maintain level lines throughout the installation.

Recommended Grout Spacing Guide tile size	minimum grout width
2x2, 2x4, 2x6, 3x3, 1x3, 3.5" hex, little diamond, half hex, wide hex	1/8"
2x8, 2x9, 3x6, 2x12, 3x9, 3x12, 4x4, 4x8, 6x6, 5" hex, bowtie, oval, diamond, triangle	3/16"
6x12, 12x12, crease in, crease out	1/4"

#### **HEATH TILE** — Glaze Qualities

Matte F	Palette MADE-TO-ORDER								
code	name	finish*	clay base	variation*	acid resistant*	residential floors*	pools*	scratch resistant*	pre-grout seal*
M1	canvas	matte	white	1	+	+	+	good	
M2	stone white	matte	white	2	+	+	+	good	
M3	parchment	matte	white	2	+	+	+	good	
M4	canvas sage	matte	white	3	+	+	+	good	
M6	stone grey	textured matte	white	4	+	+	+	good	+
M8	slate blue	matte	white	2	+	+	+	good	
M9	chamois	matte	white	3	+	+	+	good	
M12.2	olive #1	textured matte	brown	4	+	+	+	good	+
M13.2	kpfa green	matte	brown	4		+		good	
M15	persimmon	matte	white	3	+	+	+	good	
M17.2	redwood	matte	brown	5	+	+	+	good	
M18	chalk	matte	white	2	+	+	+	good	
M19	robin's egg	matte	white	2	+	+	+	good	
M20	yellowstone	matte	white	2	+	+	+	good	
M22.2	ogawa green	matte	white	3		+		good	
M23	stone gold	matte	white	2	+	+	+	good	
M24.2	sky blue	matte	white	4	+	+	+	good	
M25	blue lake	matte	white	4	+	+	+	good	
M26	meadow green	matte	white	5		+		good	
M27	olive #3	matte	brown	5		+		good	
M34.2	museum black	matte	brown	1	+	+	+	good	
M35.2	slate #2	textured matte	brown	4	+	+	+	good	+
M36	bay blue	matte	white	3	+	+	+	good	
M38.2	forest	matte	white	4	+	+	+	good	
M39.2	matte brown	matte	brown	5	+	+	+	good	
M40	turquoise	textured matte	brown	2		+		good	+
M41	hematite	matte	white	3				good	
M43	lichen	matte	white	5		+		good	
M44.3	modern blue	textured matte	brown	3	+	+	+	good	+
M45	shark	textured matte	white	4	+	+	+	good	+
M46	muslin	matte	white	2	+	+	+	good	
M47	blue fog	matte	white	3	+	+	+	good	
M48	river bed	matte	white	2	+	+	+	good	
M50	seal	matte	brown	4	+	+	+	good	
M51	tapenade	matte	white	4	+	+	+	good	
M52	shade	textured matte	brown	4	+	+	+	good	+

#### **HEATH TILE** — Glaze Qualities

Matte	Palette, continued MADE-	TO-ORDER							
code	name	finish*	clay base	variation*	acid resistant*	residential floors*	pools*	scratch resistant*	pre-grout seal*
M53	paprika	textured matte	brown	2	+	+		good	+
M58	hickory	matte	brown	5	+	+	+	good	
M59	patina	matte	white	3		+		good	
M60	soapstone	textured matte	brown	4		+		good	+
M61	barley	textured matte	brown	3	+	+	+	good	+
M62	dew	textured matte	white	5		+		good	+
M63	fog	textured matte	brown	5		+		good	+
M64	steam	textured matte	brown	3	+	+	+	good	+
M65	vanilla bean	matte	white	4	+	+	+	good	
M66	shade light	textured matte	white	4	+	+	+	good	+
M67	horizon blue	textured matte	brown	3	+	+	+	good	+
M68	ochre	textured matte	brown	3	+	+	+	good	+
M69	lemon	matte	white	3	+	+	+	good	
M70	рорру	textured matte	brown	2	+	+	+	good	+
M71	grapefruit	textured matte	brown	2	+	+	+	good	+
M73	basalt	textured matte	brown	2	+	+	+	good	+
M74	cloud grey	matte	white	4	+	+	+	good	
M76	tahoe blue	textured matte	brown	3		+		good	+
M95	cast iron grey	textured matte	brown	2		+		good	+
M96	storm	matte	white	2		+		good	
M97	alder	textured matte	white	5		+		good	+
M98	french grey manganese	textured matte	brown	2		+		good	+
M99	graphite	matte	white	3		+		good	
M100	mint	matte	white	4		+		good	
M101	grass	matte	white	2		+		good	
M102	wildflower	textured matte	brown	4		+		good	+
NM3 <sup>†</sup>	natural manganese	unglazed	brown	3	+	+		good	+
NW2 <sup>†</sup>	natural white	unglazed	white	2	+	+		good	+

Glossy Crackle Palette MADE-TO-ORDER									
code	name	finish*	clay base	variation*	acid resistant*	residential floors*	pools*	scratch resistant*	pre-grout seal*
G103	tropics blue crackle	crackle	white	5				soft	+
G104	kelp crackle	crackle	brown	5				soft	+
G105	sesame crackle	crackle	white	5	+			soft	+
G106	toffee crackle	crackle	brown	5	+			soft	+

<sup>\*</sup> Important note: Not all glazes are recommended for all uses. Please refer to Glaze Qualities Guide on page 5 for important details and explanations. † NW2 and NW3 are unglazed clay.

Glossy	Palette MADE-TO-ORDER								
code	name	finish*	clay base	variation*	acid resistant*	residential floors*	pools*	scratch resistant*	pre-grout seal*
G1	antique white	glossy	white	1	+		+	good	
G2.2	light grey whale	glossy	brown	3	+		+	medium	
G4.2	gunmetal	glossy	white	3				medium	
G5.2	polo grey	glossy	white	2	+		+	medium	
G7.2	opaque white	glossy	white	2	+		+	good	
G8.2	warm white	glossy	white	2	+		+	medium	
G9.2	azie green	glossy	white	3	+		+	medium	
G10.2	50/50 fog	glossy	white	2	+		+	medium	
G11.2	pisces green	glossy	white	3	+		+	medium	
G12.2	seafoam	glossy	white	4				medium	
G13.2	olive gloss	glossy	white	4				medium	
G14.2	pebble	glossy	white	3	+		+	medium	
G15.2	jade porcelain	glossy	white	4				medium	
G16.2	jade manganese	glossy	brown	4				medium	
G18.2	gloss black	glossy	brown	3	+		+	medium	
G19.2	island blue	glossy	white	3	+		+	medium	
G21	opal pacific	glossy	brown	5				medium	
G22	opal blue	glossy	brown	4	+		+	good	
G24.2	mango	glossy	white	3	+		+	medium	
G25.2	caramel	glossy	white	4	+		+	medium	
G32.2	midnight #6	glossy	brown	3	+		+	medium	
G35.2	fawn	glossy	white	5	+		+	medium	
G36.2	crystal blue	glossy	white	3	+		+	medium	
G37.2	melon	glossy	white	3	+		+	medium	
G38.2	night sky	glossy	brown	4	+		+	medium	
G40	frost	glossy	brown	5	+		+	good	
G41	saddle	glossy	white	5	+		+	medium	
G44	bright yellow	glossy	brown	4	+		+	medium	
G51	soft white	glossy	white	2	+		+	medium	
G52.2	fern	glossy	white	3	+		+	medium	
G54	heath orange	glossy	brown	3	+		+	medium	
G55	brick	glossy	brown	4	+		+	medium	
G58	pomegranate	glossy	brown	5	+			soft	+
G62	campari red	glossy	brown	5	+			soft	+
G63	soft yellow	glossy	white	2	+		+	medium	
G65	heron blue	glossy	white	3	+		+	medium	

#### **HEATH TILE** — Glaze Qualities

Glossy	Glossy Palette, continued MADE-TO-ORDER									
code	name	finish*	clay base	variation*	acid resistant*	residential floors*	pools*	scratch resistant*	pre-grout seal*	
G66	verde	glossy	brown	3	+		+	good		
G107	mid-century white	glossy	brown	3	+		+	good		

Layere	ed Glaze Palette MADE-TO-C	PRDER							
code	name	finish*	clay base	variation*	acid resistant*	residential floors*	pools*	scratch resistant*	pre-grout seal*
LM1	chalk-gunmetal	matte	brown	5		+		good	
LM2	paprika-gunmetal	matte	brown	5		+		good	
LM3	chalk-polo grey	matte	white	5	+	+	+	good	
LM4	cast iron-polo grey	matte	white	5	+	+	+	good	
LG1	frost-gunmetal	glossy	brown	5				good	
LG2	jade mangolive #3	glossy	brown	5				good	

Dual G	Glaze Palette MADE-TO-ORDER								
code	name	finish*	clay base	variation*	acid resistant*	residential floors*	pools*	scratch resistant*	pre-grout seal*
DG1	opaque white blend	matte/glossy	white	5	+		+	good	
DG2	stone grey blend	matte/glossy	white	5	+		+	good	+
DG3	paprika blend	matte/glossy	brown	5	+			good	+
DG4	jade manganese blend	matte/glossy	brown	5				soft	
DG6	bay blue blend	matte/glossy	brown	5				good	+
DG7	gunmetal blend	glossy	brown	5				good	
DG8	bright yellow blend	matte/glossy	brown	5	+		+	good	
DG9	basalt blend	matte/glossy	brown	5		+		good	+

In-Stock Palette  Our In-Stock Palette is available on 2x6 tiles and select trims, kept in-stock in our tile showrooms. Due to larger product runs for in-stock tile, increased variation is likely to occur. Additionally, these glazes are available on most Made-to-Orde shapes and sizes, with corresponding lead times and pricing.									
code	name	finish*	clay base	variation*	acid resistant*	residential floors*	pools*	scratch resistant*	pre-grout seal*
G10.2	50/50 fog	glossy	white	2	+		+	medium	
G51	soft white	glossy	white	2	+		+	medium	
G65	heron blue	glossy	white	3	+		+	medium	
М9	chamois	matte	white	3	+	+	+	good	
M73	basalt	textured matte	brown	2	+	+	+	good	+
M98	french grey manganese	textured matte	brown	2		+	+	good	+
NW2 <sup>†</sup>	natural white	unglazed	white	2	+	+		good	+
NM3 <sup>†</sup>	natural maganese	unglazed	brown	3	+	+		good	+

<sup>\*</sup> Important note: Not all glazes are recommended for all uses. Please refer to Glaze Qualities Guide on page 5 for important details and explanations.

 $<sup>^\</sup>dagger$  NW2 and NW3 are unglazed clay.

Ask a tile specialist for the Stan Bitters Tile Spec Booklet to see glaze qualities specific to the collection.

#### MADE-TO-ORDER PRICING - Classic Field

Classic Field	
quantity	price/sq.ft.
25+ sq.ft. (single size and glaze)	30.00
25+ sq.ft. (single size, unglazed)	24.00
accent tile (4 - 24 sq.ft.)	60.00

**CLEAR FACE MOUNTING** – add \$8.00/sq.ft., for single size and glaze. Available for 1x3, 2x2, 2x4 and 3.5" hex tiles.

PREMIUM GLAZES - add 15% for G103-G106, G19.2, G58, and G62 glazes.

**PREMIUM SIZES** – add 25% for 6x12, 12x12, 3.5" hexagon & 5" hexagon.

**LAYERED GLAZES** – add 30% for LM1, LM2, LM3, LM4, LG1, and LG2 glazes. Not available on 2x2, 1x3, 6x12, and 12x12 sizes.

**UNGLAZED** - \$24.00/sq.ft., in all standard classic field sizes.

**GROUT LINE** – See page 5 for minimum recommended widths.

For custom or sizes not listed, call for availability and pricing.

Classic Field Guide										
tile size	tiles/sq.ft.	tile size	tiles/sq.ft.							
2 x 2	36	3 x 9	5.3							
2 x 4	18	3 x 12	4							
2 x 6	12	4 x 4	9							
2 x 8	9	4 x 8	4.5							
2 x 9	8	6 x 6	4							
2 x 12	6	6 x 12*	2							
3 x 1	48	12 x 12*	1							
3 x 3	16	3.5" hex	13.5							
3 x 6	8	5" hex	6.6							

<sup>\*</sup> Not available in G12.2, G13.2, G15.2, G16.2, G19.2, G58, G62, G103-106.

Trim Pieces		
type/size	price/piece	price/linear ft.
bullnose edge **		13.00
glazed edge **		13.00
radius bullnose 3x3, 3x6	7.50/15.00	30.00
radius bullnose 4x4, 4x6	10.00/15.00	30.00
quarter round * 3 to 6"	4.63-9.25	18.50
grooved quarter round * 3 to 6"	6.75-13.50	27.00
beak 6"	16.00	
finger cove * 3 to 6"	4.63-9.25	18.50
<b>3" cove base *</b> 3 to 6"	7.50-15.00	30.00
<b>4" cove base *</b> 3 to 6"	7.50-15.00	30.00
corner cove post $1\frac{1}{2} \times 3$ " or $4$ "H	16.00	
simple counter v-cap 6"	10.00	20.00
classic counter v-cap 6"	15.50	31.00
liner 6 x ½"	9.50	19.00
liner 6 x 1"	9.50	19.00
circle liner 6 x 1"	18.50	37.00
oval liner 6 x 1"	18.50	37.00
rectangular box liner * 3 to 6"	10.75-21.50	43.00
step liner * 3 to 6"	10.75-21.50	43.00
<b>PREMIUM GLAZES</b> – add 15% for G103–G106, G19.2, G58, and G62		

**PREMIUM GLAZES** – add 15% for G103–G106, G19.2, G58, and G62 glazes. Not available on v-cap trims.

**LAYERED GLAZES** – add 30% for LM1, LM2, LM3, LM4, LG1, and LG2 glazes. Not available on all trims.

\*PREMIUM SIZES - add 25% for lengths above 6".

<sup>\*\*</sup> Bullnose/glazed edge price is calculated by the linear foot of formed edge plus the base price of the tile. Available on short, long, corner, or parallel edges on all standard Classic Field and select Dimensional tile sizes. Glazed edge only available in matte glazes.

#### MADE-TO-ORDER PRICING — Tapestry Collection

Tapestry Collection			
pattern name	price/sq.ft. 1-color	price/sq.ft. 2-color	price/sq.ft. 3-color
argyle 1x3	38.00	45.00	45.00
weave 2x4	38.00	40.00	-
stitch 1x1, 1x3	50.00	60.00	70.00
herringbone 1x3	38.00	45.00	55.00
knit 1x3, 2x2	45.00	55.00	65.00
stagger 2x2	38.00	45.00	55.00
flemish bond 2x2, 2x4	40.00	45.00	55.00
plait 1x3	45.00	55.00	65.00

MINIMUM ORDER - 25 sq.ft., single pattern, up to 3 glaze colors.


**CLEAR FACE MOUNTING** – All pricing includes face mounting.


TRIM - Refer to Trim Pieces chart on page 10.

**PREMIUM GLAZES** - add 15% for G103-G106, G19.2, G58, and G62 glazes.

**LAYERED GLAZES** – not available in LM1, LM2, LM3, LM4, LG1,

and LG2 glazes.





#### **Dwell Patterns Tile**

style	price/sq.ft. 1-color	price/sq.ft. 2-color	price/sq.ft. 3-color
unmounted	40.00	40.00	40.00
mounted	48.00	50.00	52.00

MINIMUM ORDER - 25 sq.ft., single pattern, up to 3 glaze colors.

**GROUT LINE** - 1/8" minimum recommended.

**PREMIUM GLAZES** - add 15% for G103-G106, G19.2, G58, and G62 glazes.

LAYERED GLAZES - add 30% for LM1, LM2, LM3, LM4, LG1 & LG2 glazes.

#### **Dwell Patterns Trim Pieces**

**TRIM** - Refer to Trim Pieces chart on page 10 for additional selections.

#### **Dwell Patterns Guide**

shapes



42.7 tiles/sq.ft.





Wide Hex 51/4 x 2" nominal\* 20.2 tiles/sq.ft.



**Half Hex** 37/8 x 2" nominal\* 28.0 tiles/sq.ft.

#### 1-color patterns



Little Diamond Mix



Half Hex Stack 1-color



**Half Hex Diamond Stack** 1-color



Wide Hex Stack 1-color



Half Hex Mix 1-color



Half Hex Twist\*\* 1-color



Wide Hex Twist 1-color



Half Hex Wave 1-color



Half Hex Diamond Mix\*\* 1-color

#### **Dwell Patterns Guide, continued**

2-color patterns



Little Diamond Mix 2-color



**Half Hex Diamond Stack** 2-color



**Half Hex Stack** 2-color



Half Hex Wave 2-color



Wide Hex Twist 2-color



Half Hex Diamond Mix\*\* 2-color

3-color patterns









Wide Hex Twist 3-color



Half Hex Twist\*\* 3-color (a)



Half Hex Mix 3-color (a)



**Half Hex Diamond Stack** 3-color





Half Hex Twist\*\* 3-color (b)



Half Hex Mix 3-color (b)



Half Hex Diamond Mix\*\* 3-color

Pattern swatches above are indicative of the installed pattern but do not represent the shape/size of the mounted module.

- \* Nominal tile dimensions are derived from the L x W of the rectangular module the shape fits within.
- \*\* Pattern is only available mounted.

#### **Mural Collection**

Available in 8 pre-configured color palettes. Refer to the Glaze Qualities chart on pages 6–9 for more information on each glaze.

mounted	60.00	202.00	
style	price/sq.ft.	price/module	

MINIMUM ORDER - 10 modules (about 34 sq.ft.)

GROUT LINE - 1/8" minimum recommended.

**CLEAR FACE MOUNTING** – all pricing includes face mounting.

**SAMPLE KITS** – glaze samples for each palette are available upon request for \$12. Samples are Little Diamond and will come mounted.

**ORDER QUANTITY** – due to the size of the module & nature of the pattern, a Tile Specialist should be consulted to ensure proper order quantity.

#### **Mural Collection Trim Pieces**

**TRIM** - Refer to Trim Pieces chart on page 10 for additional selections.

# Twill Pattern 49.5" x 10.5" module 3.37 sq.ft. per module

Twill Pattern Glaze Palette Guide			
palette	glazes (in descending quantity)		
<b>alabaster</b> white	M2 stone white, G1 antique white, M3 parchment, M9 chamois, M65 vanilla bean, G51 soft white		
<b>arctic</b> grey	G1 antique white, M74 cloud grey, G5.2 polo grey, M45 shark, M66 shade light, G36.2 crystal blue		
black walnut brown	M39.2 matte brown, G4.2 gunmetal, M51 tapenade, M34.2 museum black, G42 aged iron, M48 river bed		
<b>denim</b> blue	G36.2 crystal blue, G19.2 island blue, M8 slate blue, M45 shark, G65 heron blue, M24.2 sky blue		
<b>old growth</b> green	<b>G13.2</b> olive gloss, <b>M27</b> olive #3, <b>M60</b> soapstone, <b>M63</b> fog, <b>M12.2</b> olive #1, <b>M58</b> hickory		
<b>rhythm</b> multi	M74 cloud grey, M67 horizon blue, M40 turquoise, G21 opal pacific, M53 paprika, M70 poppy		
<b>tide pool</b> blue-green	M44.3 modern blue, M63 fog, M13.2 kpfa green, G12.2 seafoam, M27 olive #3, G36.2 crystal blue		
<b>yarrow</b> yellow	M9 chamois, G44 bright yellow, M68 ochre, M69 lemon, G63 soft yellow, G35.2 fawn		

Dimensional Tile		
type	tiles/sq.ft.	price/sq.ft.
oval	5.33	78.00
triangle	10.6	78.00
bowtie	7.1	78.00
diamond	7.1	78.00
crease in (concave)	5.33	78.00
crease out (convex)	5.33	78.00

MINIMUM ORDER - 10 sq.ft.

GROUT LINE - 3/16" minimum recommended.


**PREMIUM GLAZES** – add 15% for G103–G106, G19.2, G58, and G62 glazes. Premium glazes are not available on bowtie shapes.

 ${\bf LAYERED~GLAZES}$  – add 30% for LM1, LM2, LG1 & LG2 glazes. Not available for LM3 and LM4 glazes

UNGLAZED - \$70.00/sq.ft., in NM3 and NW2 glazes.

#### **Dimensional Trim Pieces\***

**GLAZED EDGE TRIM** – Available in matte glazes on Oval, Crease In, and Crease Out shapes. Refer to Trim Pieces chart on page 10 for additional selections.



- $\mbox{\ensuremath{\,^*}}$  See Stan Bitters Tile Spec Booklet for pricing details.
- \*\* Nominal tile dimensions are derived from the L x W of the rectangular module the shape fits within.

#### MADE-TO-ORDER PRICING - Dual Glaze

#### **Dual Glaze Tile**

Available in a select color palette of 8 glaze combinations. Refer to the Glaze Qualities chart on page 9 for more information.

size	glazes	price/sq.ft.
2x4, 2x6, 3x6, 2x12,	DG1, DG2, DG3, DG4, DG6, DG7, DG8, DG9	55.00
3x12		

MINIMUM ORDER - 25 sq.ft. for made-to-order tile.


CLEAR FACE MOUNTING - \$8.00/sq.ft. in 2x4 only.

GROUT LINE - 1/8" minimum recommended.

**SAMPLE KIT** – each color blend in 2x4, available upon request. DG1, DG3, DG9 – \$11.00 & DG2, DG4, DG6, DG7, DG8 – \$6.00.

#### **Dual Glaze Blend Guide**

Tile blends shown on 2x4 shape for representation purposes.



Dual Glaze Tile Guide			
tile size	tiles/sq.ft.	tile size	tiles/sq.ft.
2 x 4	18	3 x 6	8
2 x 6	12	3 x 12	4
2 x 12	6		

#### **Dual Glaze Trim Pieces**

Refer to Trim Pieces chart on page 10 for additional Made-to-Order selections, available in solid glazes only.

#### **IN-STOCK PALETTE PRICING**

#### In-Stock Palette

Available in a select color palette of 6 glazed and 2 unglazed options. Refer to the Glaze Qualities chart on page 9 for more information.

finish	quantity	price/box	price/sq.ft.
glazed	4 sq.ft./box	80.00	20.00
glazed	8 sq.ft./box	160.00	20.00
unglazed	4 sq.ft./box	72.00	18.00
unglazed	8 sq.ft./box	144.00	18.00

GROUT LINE - 1/8" minimum recommended.

**AVAILABILITY** – in 4 and 8 sq.ft./box only. Because we hold stock in limited quantities, large orders over 250 sq.ft. may require a special order. We have a 152 sq.ft. cap on cash and carry purchases.

In-Stoc	In-Stock Palette			
code	name	finish	variation	
G10.2	50/50 fog	glazed	2	
G51	soft white	glazed	2	
G65	heron blue	glazed	3	
М9	chamois	glazed	3	
M73	basalt	glazed	2	
М98	french grey manganese	glazed	2	
NM3	natural manganese	unglazed	3	
NW2	natural white	unglazed	2	

In-Stock Palette Trim Pieces				
type/size	finish	side	price/piece	
bullnose edge 2x6	glazed	2"	3.60	
bullnose edge 2x6	glazed	6"	6.10	
bullnose corner 2x6	glazed	2" & 6"	11.16	
bullnose edge 2x6	unglazed	2"	3.25	
bullnose edge 2x6	unglazed	6"	5.50	
bullnose corner 2x6	unglazed	2" & 6"	9.93	

Refer to Trim Pieces chart on page 10 for additional Made-to-Order selections.

## In-Stock Palette Guide shapes 2x6 12 tiles/sq.ft.



VISIT ONE OF OUR THREE HEATH TILE SHOWROOMS WHERE YOU CAN SEE THE PRODUCT FIRSTHAND & LEARN MORE ABOUT WORKING WITH HEATH.

#### SAN FRANCISCO

tile-sf@heathceramics.com
2900 18TH STREET, SAN FRANCISCO, CA 94110
415 361 5552 x10 or x16

#### SAUSALITO

tile-sau@heathceramics.com 400 GATE 5 ROAD, SAUSALITO, CA 94965 415 332 3732 x32

#### LOS ANGELES

tile-la@heathceramics.com 7525 BEVERLY BLVD, LOS ANGELES, CA 90036 323 965 0800

OR, VISIT US ONLINE AT heathceramics.com.

#### **TERMS OF SALE**

Please review quotes carefully, as they become sales contracts upon signing.

A signed contract and deposit are required for an order to be processed. Orders under \$10,000 require payment in full for the order to be processed; orders over \$10,000 require a 50% deposit. Payment is due in full prior to release of the order, including shipping & handling charges. We take credit card, first party checks, and wire transfer.

Prices are F.O.B. factory, applicable sales taxes extra.

A storage fee of \$.30 per box/day may be applied to orders held longer than 15 days.

Cancellation of a signed quote will incur a 15% cancellation fee. Once in production, orders cannot be cancelled.

Unopened boxes of In-Stock tile purchased as cash-andcarry may be returned within 30 days for store credit. We are unable to accept returns of shipped In-Stock or Made-to-Order tile.

#### **GENERAL**

Due to the handcrafted nature of our tile, actual size and color variation should be expected.

Price quotes are valid for 30 days. Lead times are re-quoted upon conversion of quote to sales order.

We recommend ordering up to 15% extra material to cover installation requirements.

Job completions have a minimum order of 4 sq. ft. They are priced at full retail price plus a \$100 order completion fee per line item.

Prices are subject to change without notice.

#### SHIPPING AND HANDLING

For orders under 30 sq.ft., small package service will be quoted.

Orders over 25 sq.ft. will be shipped on pallet via Heath's preferred carrier. There is a \$25.00 convenience fee for using other carriers.

Freight fees are passed on at cost, with a \$10.00 pallet charge per pallet used.

For locations within San Francisco and Los Angeles city limits, we may be able to offer flat rate shipping for orders under 110 sq.ft. Please inquire with a Tile Specialist. THIS CATALOG IS PRINTED ON NEW LEAF INGENUITY, WHICH IS 100% RECYCLED, CONTAINS 100% POSTCONSUMER WASTE FIBER, AND IS PRODUCED BY ELECTRICITY OFFSET WITH CERTIFIED RENEWABLE ENERGY.